

SPECIFICATION SHEET

177010 - Alamo

Free Standing Tub Filler

General Specifications:

FEATURES:

- Made of Durable High-quality Brass
- Single Lever Handle Control
- Backflow Preventer

AVAILALE FINISHES:

- Chrome
- Brushed Nickel

CODE STANDARDS:

ASME A112.18.1-2012/CSAB125.1-12



Technical Information:

SPOUT	
Reach:	8.07 in (205 mm)
Handle Clearance:	N/A
Flow Rate:	4.6 gal/min (17.4 L/min)
Pressure:	45 psi
HANDHELD SHOWER	
Maximum Flow:	N/A
Pressure:	N/A

Dimensions of fixtures are nominal and may vary within the range of tolerances established by ANSI Standards Z124.1.2-2005.

NOTES:

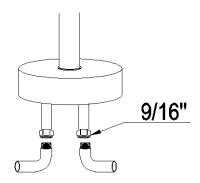
• Refer to the installation instructions supplied with this product for additional information.

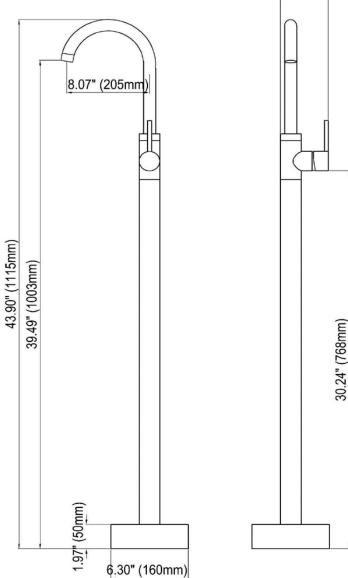
IMPORTANT:

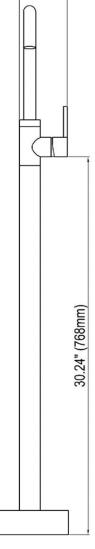
• These measurements are subject to change. No responsibility is assumed for use of superseded or voided leaflet.



Interquatic:







3.78" (96mm)

